
Product Dimensions



Description

The RCT 1/2-wave 2.4GHz antenna delivers outstanding performance and orientation flexibility in a compact physical package. The antenna's innovative articulating base allows it to tilt and swivel for optimum orientation. The RCT mounts quickly via an SMA or FCC Part 15 compliant RP-SMA connector.

Features

- Tilts and rotates
- Very low VSWR
- Excellent performance
- Omni-directional pattern
- · Fully weatherized
- · Rugged and damage-resistant
- RP-SMA or SMA connector

Electrical Specifications

Center Freq. 2.45GHzBandwidth 120MHzWavelength 1/2-wave

VSWR <1.9 typ. at center

Impedance 50 ohmsGain 2.20dBi

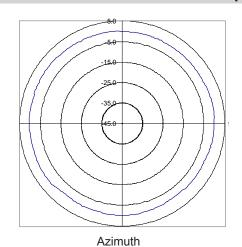
Connector RP-SMA or SMA

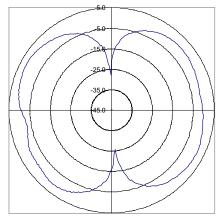
Electrical specifications and plots measured on 4.00" x 4.00" reference ground plane

Ordering Information

RN-SMA-4 (with SMA connector)
RN-SMA4-RP (with RP-SMA connector)

Polar Plots and VSWR Graph







Elevation Typical VSWR